This diagram is for use with the TEA POT COZY

project featured on our YouTube channel:



Page 2 of 4

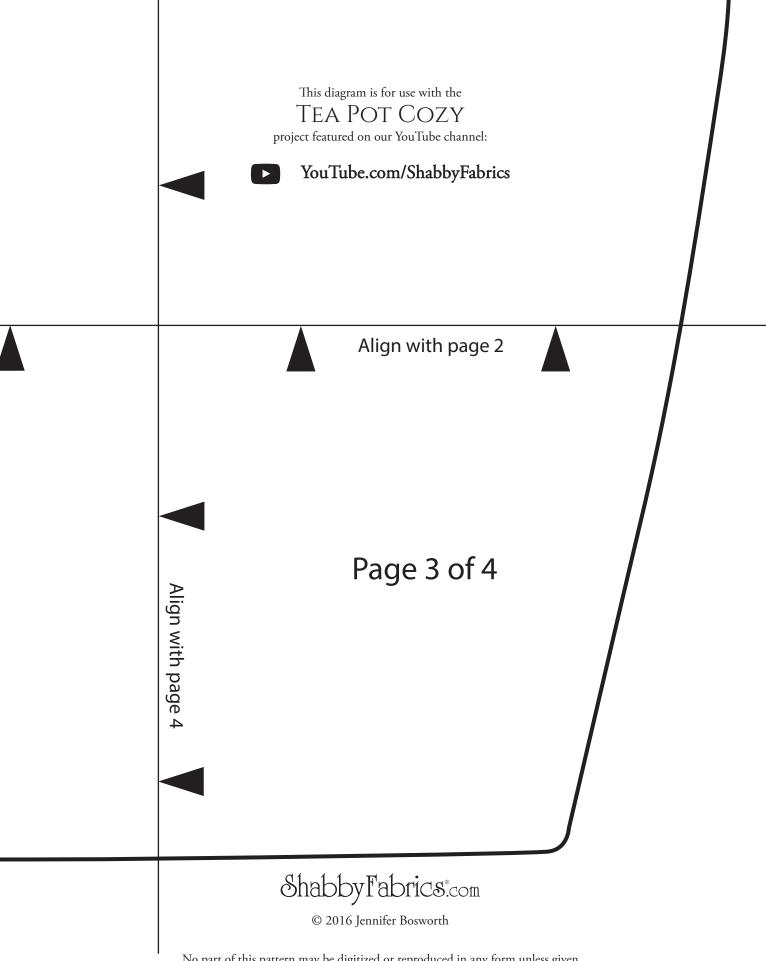
Align with page 1

Align with page 3

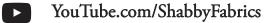
Shabby Fabrics.com

© 2016 Jennifer Bosworth

No part of this pattern may be digitized or reproduced in any form unless given express written consent by Shabby Fabrics. All designs, photographs, and images are protected by federal copyright law. All rights reserved.

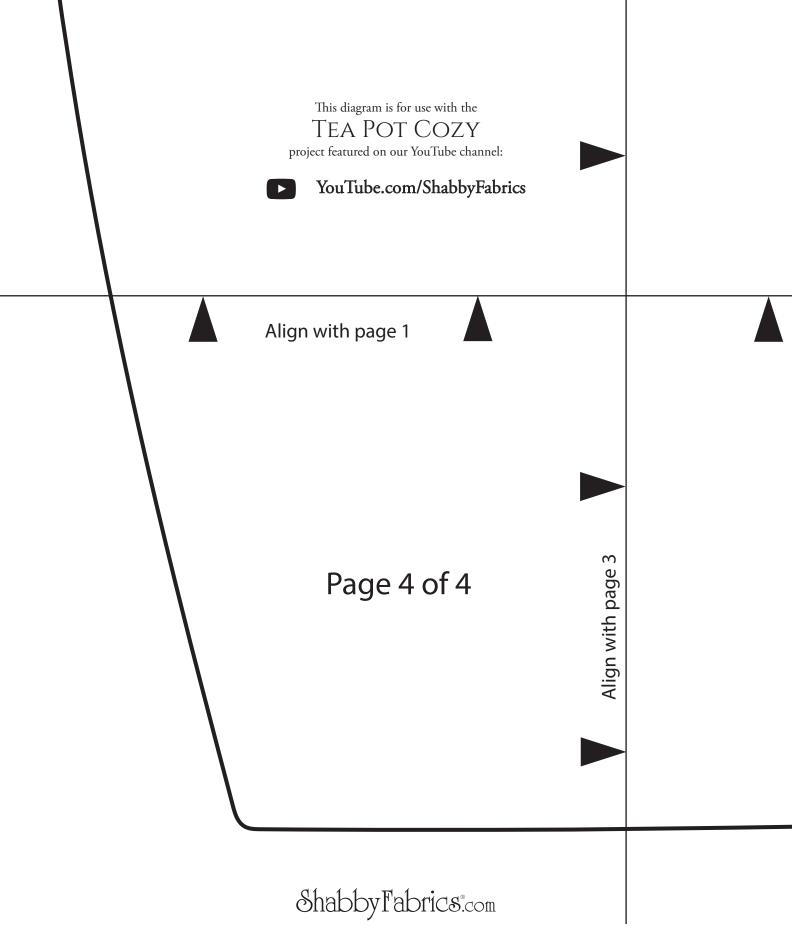


No part of this pattern may be digitized or reproduced in any form unless given express written consent by Shabby Fabrics. All designs, photographs, and images are protected by federal copyright law. All rights reserved.



Finishes to approximately 12"w (at widest point) × 11"h Our sample teapot is $5\frac{1}{4}$ "w × $5\frac{1}{2}$ "h 6 cup (48 oz.) capacity Align with page 2 Page 1 of 4 Align with page 4 Shabby Fabrics.com © 2016 Jennifer Bosworth No part of this pattern may be digitized or reproduced in any form unless given

express written consent by Shabby Fabrics. All designs, photographs, and images are protected by federal copyright law. All rights reserved.



© 2016 Jennifer Bosworth

No part of this pattern may be digitized or reproduced in any form unless given express written consent by Shabby Fabrics. All designs, photographs, and images are protected by federal copyright law. All rights reserved.