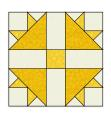


ILT Intermediate Block 4



WELCOME! ______ Finished size: 12" × 12"

Let's get started! This is a Cross and Crown Block, made from our yellow fabrics.

REQUIRED MATERIALS _

Items required to complete this block:

- (1) 7" × 13" of **yellow 1** fabric
 - (1) 5" × 12" of **yellow2** fabric
 - (1) 9" × 21" **cream** fabric

CUT FABRICS -

From **yellow 1** fabric, cut:

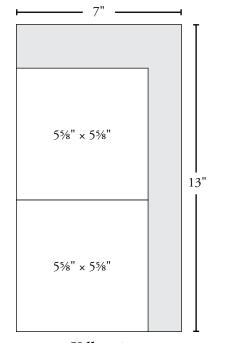
• (2) 5%" × 5%" squares Cut in half - once - on the diagonal

From **yellow 2** fabric, cut:

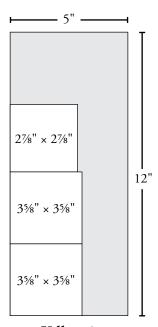
- (2) 35/8" × 35/8" squares Cut in half - twice - on the diagonal
- (1) 2\%" \times 2\%" square

From **cream** fabric, cut:

- (2) 35%" × 35%" squares Cut in half - twice - on the diagonal
- (4) $5\frac{1}{4}$ " × $2\frac{7}{8}$ " rectangles
- (4) 2%" × 2%" squares



Yellow 1



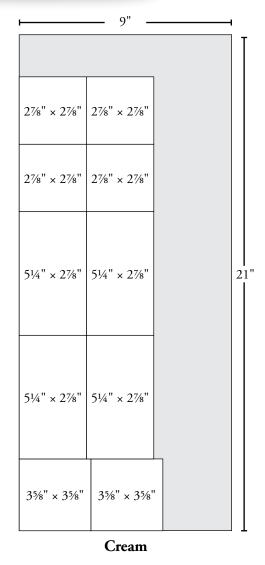
Yellow 2




featured on our YouTube channel:



YouTube.com/Shabby Fabrics



Shabby Fabrics.com



Refer to the video to assemble the block. Block should measure $12\frac{1}{2}$ " × $12\frac{1}{2}$ " square



Refer to this image for pressing directions

Subscribe to our YouTube channel so you don't miss a single video!



Kits for this project are available at Shabby Fabrics.com and include a FREE Bonus Project - a \$39 value!

Be sure to *subscribe* to our e-newsletter so you never miss the latest at Shabby Fabrics.com!