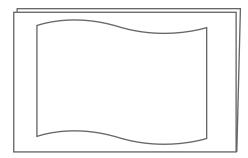


page 3 of 5

Align arrows on page 1 with arrows on page 3, then join pages with tape.

Fold white fabric in half, right sides together. Your folded fabric will measure $13\frac{1}{2} \times 21\frac{1}{2}$ ".

Each white fabric will yield 1 placemat.

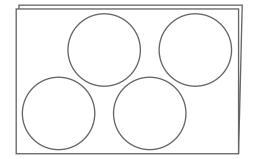


Repeat for a total of (4) placemats.

Fold red fabric in half, right sides together. Your folded fabric will measure $14" \times 211/2"$.

4

Arrange shapes on folded fabric as pictured in this diagram to make (4) red coasters.



Repeat with blue fabric to make (4) blue coasters.

page 4 of 5

Align arrows on page 2 with arrows on page 4, then join pages with tape.

Shabby Fabrics.com

© 2018 Shabby Fabrics

For personal use ONLY, not for commercial production.

No part of this pattern may be digitized or reproduced in any form unless given express written consent by Shabby Fabrics. All designs, photographs, and images are protected by federal copyright law. All rights reserved.

BASIC INSTRUCTIONS FOR COASTERS

1. Fold coaster fabric, right sides together (RST).

2. Pin coaster circle to fabric.

eave op

3. Cut fabric out on drawn line.

4. Cut one circle from fusible fleece.

5. Fuse one coaster circle to fusible fleece.

6. Layer one coaster circle, RST, on top of one fleece-backed circle.

7. Sew around entire circle. Do not leave an opening.

8. Grasp coaster in the center and pull apart. Carefully cut a small X in the single layer of fabric in center just large enough to turn coaster right side out.

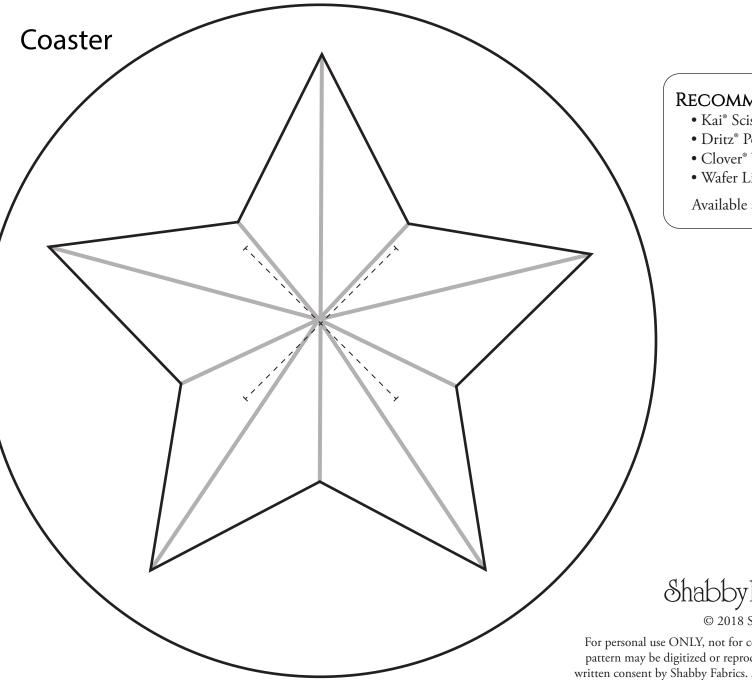
9. Clip curves.

10. Turn right side out through opening, and press.

11. Remove paper backing from appliqué star.

12. Fuse appliqué star over X to cover opening.

13. Top stitch around entire coaster, and stitch appliqué star using a complementary thread.



RECOMMENDED PRODUCTS

- Kai[®] Scissors
- Dritz[®] Point Turner
- Clover[®] Wonder Clips
- Wafer Lightbox

Available at ShabbyFabrics.com

Shabby Fabrics.com © 2018 Shabby Fabrics

For personal use ONLY, not for commercial production. No part of this pattern may be digitized or reproduced in any form unless given express written consent by Shabby Fabrics. All designs, photographs, and images are protected by federal copyright law. All rights reserved.